



STONEPE & K



Stonepeak is proud to unveil ModulAqua, an innovative program designed to streamline and simplify the on-site installation of porcelain slabs, bringing elevated bathroom design within reach.

Emerging as a result of extensive research aimed at optimizing the building process, **ModulAqua** introduces a curated collection of premium porcelain slabs, each **pre-cut into strategic dimensions to suit standard shower and bathtub installations**.

These selections are the culmination of thoughtful planning, aimed to revolutionize the way you think about modern bathroom construction.

Perfect for home builders, remodelers, the hospitality industry, and more, this innovative program reflects our commitment to redefining your bathroom design experience, **ensuring that elegance and efficiency go hand in hand**.



Meticulously curated to embrace timeless design styles, ModulAqua guarantees the excellence of our

Its non-porous surface simplifies

porcelain:

unparalleled porcelain, which beautifully mimics the aesthetics of natural stone while offering the inherent benefits of

cleaning, allowing for a quick wipe-down

to restore its natural sheen; its low water

absorption rate makes it best suited for wet areas, preventing any moisture-

and finally, its **endurance** promises longevity, standing up to daily use without losing its evergreen appeal.

desires but also exceeds functional

expectations.

ModulAqua, redefines convenience and elegance in bathroom design, offering a product that not only exceeds aesthetic


related issues; its chemical resistance makes it ideal for maintaining its pristine condition against cleaning agents and cosmetics; its hypoallergenic nature ensures a safe and healthy environment;



Virtue Oro

Honed | 6mm

Shower configuration



58 1/2" X 86" US6G58586327 40 5/8" X 86"

30 5/8" X 86"

US6G40686327 US6G30686327

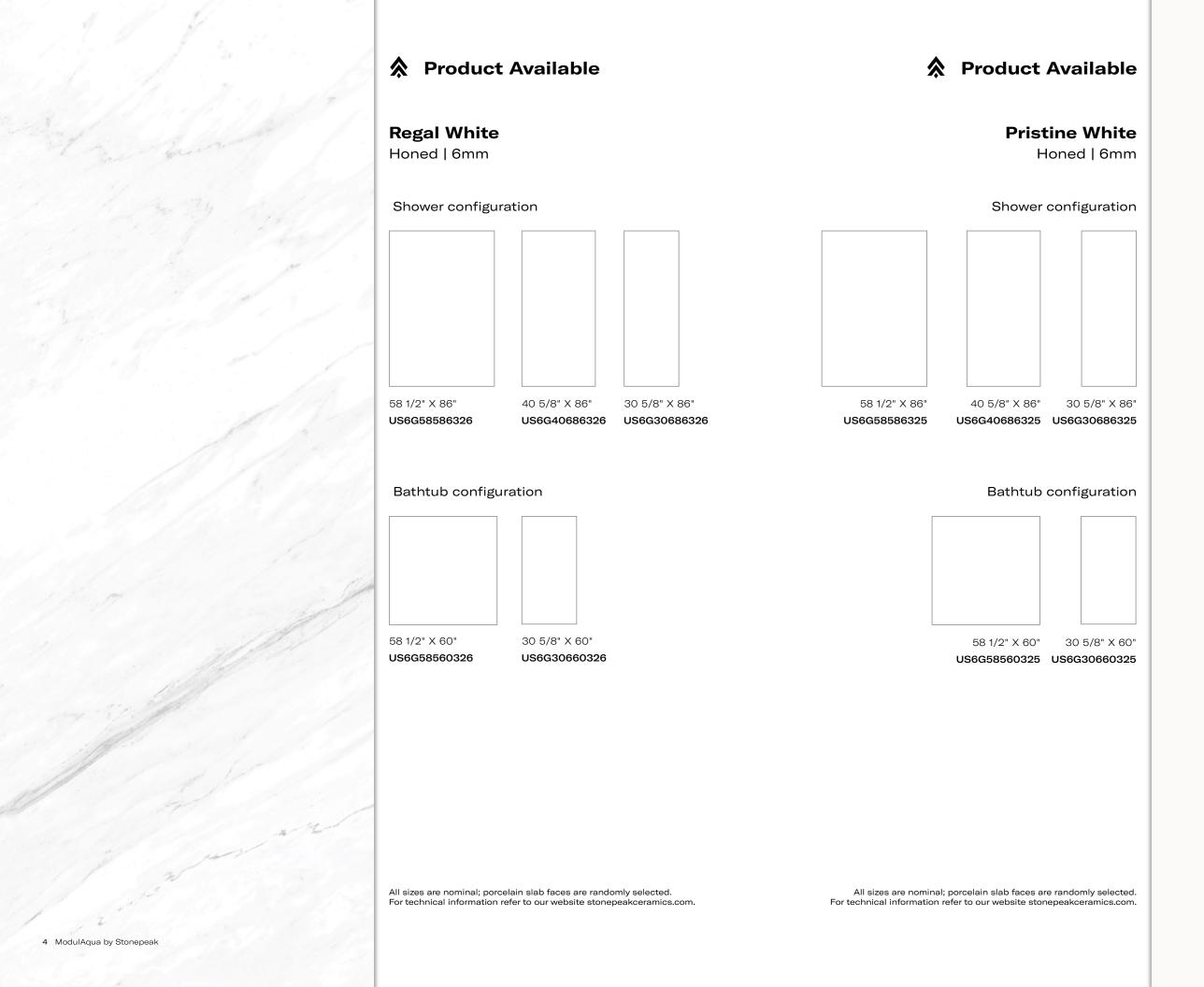
Bathtub configuration



58 1/2" X 60" 30 5/8" X 60" US6G58560327 US6G30660327

All sizes are nominal; porcelain slab faces are randomly selected. For technical information refer to our website stonepeakceramics.com.





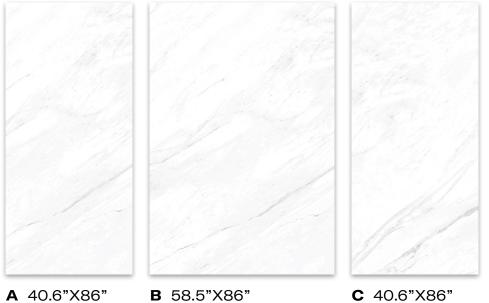
♦ Product Configuration

♦ Product Configuration









Please be aware that our porcelain slab faces are randomly selected; continued veining is not provided.

Please be aware that our porcelain slab faces are randomly selected; continued veining is not provided.

♠ Product Configuration





Please be aware that our porcelain slab faces are randomly selected; continued veining is not provided.

[★] Technical Information

PHYSICAL PROPERTIES	ASTM TEST	INDUSTRY STANDARDS	STONEPEAK RESULTS
	0070		. 0 50/
Water Absorption	C373	Impervious < 0.5%	≤ 0.5%
Thickness Dimension	C499	Range ≤ 0.04 Inc. Max.	≤ 0.04 Inc.
Facial Dimension	C499	± 0.25 %	≤ ± 0.25%
Warpage Average Diagonal	C485	± 0.40 %	≤ ± 0.40%
Warpage Average Edge	C485	± 0.40 %	≤ ± 0.40%
Wedging	C502	± 0.25 %	≤ ± 0.25%
Modules of Rupture	C1505	> 6000 psi	> 6000 psi
Breaking Strength	C1505	> 175 lbf	> 175 lbf
Hardness (MOHS)	Scratch Test (No regulated)	Range 0 – 10	≥ 7
Visible Abrasion Resistance for Glaze Tiles	C1027	No Requirement, Range 0 – 5	Class 4
Frost Resistance	C1026	No sample must show alterations to surface	No evidence of damage
Chemical Resistance	C650	No Requirement, Range E – A	Class A/ Unaffected
Stain Resistance	C1378	No Requirement, Range E – A	Class A
DCOF* - Matte/Honed	ANSI A 326.3	≥ 0.42*	≥ 0.42*
Aesthetic Classification	Visual Evaluation Shade & Textures	No Requirement, Range VO – V4	Solid Color V1 Marble Effect V3

[·] All values given are for Matte/Honed finish. Values for different finishes are available upon request.

The second of th

[•] DCOF* results referring to matte and/or textured products are performed with the WET test, while for polished and silky the DCOF test is performed dry.

Glazed/Rectified/Color-body tiles

[•] We reserve the right to modify technical and formal details included in this catalog.

♠ Packaging Information

SLAB SIZE*	BOX/PCS	BOX/SF	PALLET/BOX	PALLET/SF	PACK. TYPE	THICKNESS
58.5" x 86"	1	34.934	50	1746.7	A-Frame	6mm
40.625" x 86"	1	24.261	50	1213.05	A-Frame	6mm
30.625" x 86"	1	18.29	50	914.5	A-Frame	6mm
58.5" x 60"	1	24.377	50	1218.85	A-Frame	6mm
30.625" x 60"	2	25.525	25	638.125	Pallet	6mm

^{*} Real/actual slab sizes.



For technical information, visit our website and follow us on social media.





Color and veining depicted in the catalog are for reference only; please refer to live product for an accurate representation before making your final decision.

STONEPE & K

StonePeak Ceramics, Inc.
Corporate Headquarters
720 N. Franklin Street, Suite 500
Chicago, Illinois 60654
1-312-506-2800
info@stonepeakceramics.com
stonepeakceramics.com

Sample Express 1-866-STPEAK1 1-866-787-3251

Production Facility 238 Porcelain Tile Drive Crossville, Tennessee 38555